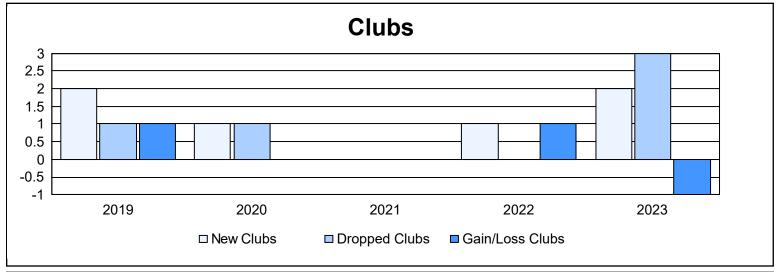
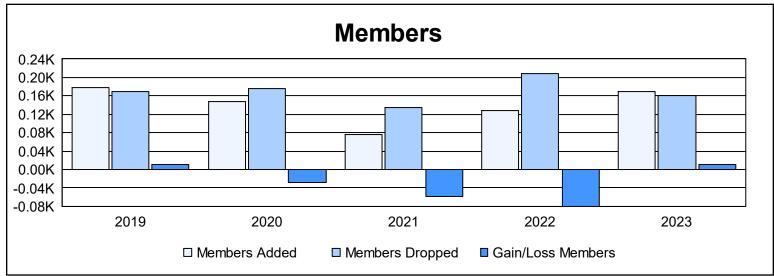
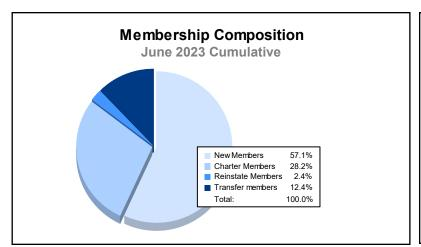
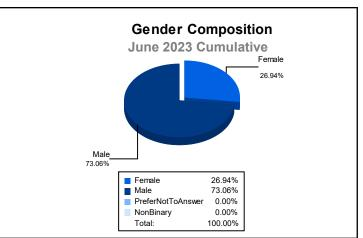
District 103NIE As of June 2023 Cumulative

Year	New Clubs	Dropped Clubs	Gain/ Loss Clubs	New Members	Charter Members	Reinstate Members	Transfer Members	Total Member Added	Total Members Dropped	Gain/ Loss Members
2018-2019	2	1	1	109	44	6	20	179	169	10
2019-2020	1	1	0	84	22	2	39	147	175	-28
2020-2021	0	0	0	67	0	6	3	76	134	-58
2021-2022	1	0	1	83	26	3	16	128	208	-80
2022-2023	2	3	-1	97	48	4	21	170	160	10
Average	1	1	0	88	28	4	20	140	169	-29









MBR0065 Page 2 of 2 3/6/2024 2:31:09PM